








TECHNICAL DATA

L.O.A. Beam Draft Weight (dry, no engine) Weight (with engines, fuel & water, if applicable) Maximum Weight Capacity Swamped Capacity Persons Capacity Maximum Horsepower Minimum Horsepower Maximum Engine Weight Transom Height Transom Angle Deadrise at Transom Fuel Capacity Waste Capacity Water Capacity Livewell Volume Bridge Clearance (with Hardtop) Bridge Clearance (with Hardtop, Radar, Satellite TV) Bridge Clearance (with upper station) European Certification

42' 6" (13.0 m) 13' (3.96 m) 31" (0.79 m) 22,000 lbs (9,979 kg) 29,500 lbs (13,381 kg) 7,482 lbs (3,394 kg) 4,000 lbs (1,814 kg) 20 1,800 hp (1,342 kW) 1,200 hp (895 kW) 3,400 lbs (1,542 kg) 30" (0.76 m) 15° 22° 700 gallons (2,271 L) 20 gallons (76 L) 60 gallons (227 L) 40 gallons 12' 5" (3.79 m) 14' 2" (4.32 m) 18' 6" (5.64 m)





PETREL GLOBAL SHIPS
& BOATS TRADING LLCBusiness Village-Block B 3d Floor, office
309-310, 221 Al Maktoum Rd, Dubai, UAE
www.petrel-global.com., tel.: +971 52 821 6411


В

420 OUTRAGE

3










































- All hardware 316-L stainless steel
- All rails welded 316-L stainless steel

DECK / COCKPIT

- 10" stainless steel cleats (stern cockpit with gunnel board hawse pipe (2), anchor locker(1)
- 10" stainless steel pull-up cleats (bow (2), spring line (2), crosstie cleats at transom (2)
- 28" interior freeboard
- Acrylic transom door with stainless steel latch
- Anchor roller davit stainless steel thru hull
- Boarding ladder at transom
- Bow tow eye heavy duty polished stainless steel
- Chrome Boston Whaler logo/model designator
- Drink holders stainless steel (4 in bow, 2 in hawse pipes, 6 at helm, 2 at console lounge, 2 at leaning post)
- Full coaming bolsters
- Lighting LED courtesy lighting in cockpit (Blue)
- Livewell pressurized insulated (24-gallons) in aft port corner with clear lid, Blue interior and Red LED light
- Molded fiberglass boarding/dive door port side with removable stainless steel dive ladder with dedicated storage
- Rails cockpit toe rails stainless steel
- · Rails handrails; companion way, boarding ladders, prep station welded stainless teel
- Rails low profile interior bow rails welded stainless steel
- Rod holders gunnel mounted (bow (4), aft cockpit starboard (4), port (2)
- Rod holders transom mounted (5)
- Rod holders under gunnel (3) S
- Rub rail White with stainless steel inserts
- Self-bailing cockpit sole
- Ship's bell
- Under gunnel storage shelf with downrigger weight holders (2 per side)
- Windlass with 400' rode and chain with handheld remote-control, stainless-steel swivel and polished stainless-steel anchor (44 lbs)

HELM CONSOLE

- \cdot A/C vents (2)
- Center helm layout
- Compass
- Dash visor
- Drink holders (2)
- Electrical switch panel with stainless steel switches with illuminated text
- Electronics mounting surface with space for triple 15" displays
- Footrest port side passenger fold-down footrest
- Footrest molded into console with fold-down standing platform and maintenance free, anti-fatigue synthetic surface
- Lockable acrylic sliding entry door, lockable glove box with 12 V receptacles and USB charging port
- Mercury® DTS dual binnacle controls with integrated engine trim controls
- Rails grab rail stainless steel
- 19" Simrad® NSO evo3S Electronics / Dual Navigation Package Dash surface
- custom black acrylic integrated with switch panels and flush mounting of dual displays, Simrad NSO evo3S 19" screen (GPS, Chart Plotter, Fishfinder), Simrad NSO evo3S 19" screen (Additional Display), Active Imaging 3 in 1 Transom Mount Transducer (CHIRP, SideScan, DownScan), Integrated Mercury® VesselView® Link and Simrad RS40 VHF Radio with AIS and HS40 wireless handset
- Steering wheel cast stainless steel with knob and tilt helm
- Switches remote ignition key switches in cabin with pushbutton start/stop at helm
- Windshield defogger with remote shutoff control

OPEN WINDSHIELD HARDTOP SYSTEM

- Custom powder coated frame integrated into the deck providing clean unobstructed walkways (White or Black depending on frame color selection)
- Electronics box with locking latch above helm
- Ladder access to hardtop integrated into hardtop frame, port side
- Lighting LED flood lights bow (1), cockpit (2)
- Lighting LED navigation lights
- Lighting LED overhead courtesy/chart light (Red and White)
- Lighting LED overhead lighting (Blue)
- Open tempered side glass with upper removable rigid acrylic canvas curtain



Outrigger ready

 Rod holders integrated onto hardtop supports (6) (White or Black depending on frame color selection)

 Sunshade for cockpit – telescoping polished stainless-steel frame retracts and deploys electrically (Black/Tan Sunbrella® canvas depending on canvas color selection)

• Windshield – full tempered glass, full height with electric actuated center vent

• Windshield wipers – (1) stainless steel pantograph with wash-system

DELUXE LEANING POST / BAIT PREP CENTER

- 120 V outlets (2)
- Bait prep area with cutting board
- Drink holders (2)
- Electric grill with hinged solid surface lid over grill providing counter surface when not in use
- Freshwater sink with hot and cold water
- Leaning post cushion on forward side of prep-station that also converts to a
- 3-person bench seat providing a second row of seating
- Lighting LED task lighting

· Livewell - (insulated 40-gallons) pressurized with viewing window, clear lid, Blue interior, and Red LED light

- Pump switch panel with 12 V outlet
- Rail grab rail stainless steel
- Refrigerator stainless steel drawer 12 V / 120 V (2.3 cubic ft) (starboard side)
- Solid surface countertop
- Storage lid with tool holders, storage nets and leader holders
- Tackle storage drawers (3) (port side)

SEATING EXTERIOR

- Flip-up backrest at forward end of lounge providing wraparound seating
- Fold-away stern bench seat
- Forward console lounge with fold-down armrests, drink holders (4), backrests and removable cushion
- Forward port and starboard seats with folding backrests and drink holders (4) with stereo remote and 12 V receptacle on port side
- Helm and companion bolster style seats (3) with fold-down armrests (center

seat is electrically actuated) (port and starboard seats rotate to face aft) · Leaning post cushion on forward side of the prep station that also converts to 3-person bench seat providing a second row of seating behind the helm

STORAGE EXTERIOR

- Bilge storage aft
- Bow anchor locker with drains
- Coaming storage pockets with acrylic doors in port and starboard fore deck area (4)
- Coaming storage pockets with net retainers in port and starboard helm deck area (4)
- Forward lounge storage miscellaneous gear, fender storage or optional dive tank storage
- Insulated built-in storage/cooler compartment at forward end of the console lounge
- Insulated in-floor fishboxes with drains, helm deck (2)
- Insulated in-floor storage/fishbox with drains, fore deck (2)
- Insulated in-floor storage/fishboxes with pump-out, cockpit (2)
- · Lifejacket or weather curtain storage in overhead hardtop storage compartment
- Lighting LED lighting in storage compartments
- Lockable electronics box in hardtop
- Lockable glove box
- Prep station side pockets (2)
- Prep station storage drawers
- Storage under bow seating

STORAGE INTERIOR

- Companionway hanging locker
- Galley cabinet aft of microwave
- Galley hinged lid integrated into countertop providing access to storage compartment
- Galley pull-out waste receptacle and dish storage
- Head cabinetry
- Storage under interior seating



PETREL GLOBAL SHIPSBusiness Village-Block B 3d Floor, office
309-310, 221 Al Maktoum Rd, Dubai, UAE
www.petrel-global.com., tel.: +971 52 821 6411



CABIN INTERIOR

- 120 V receptacle port side
- 12 V USB charging ports port and starboard sides
- 28" flat screen HDTV
- Air conditioner (12.000 BTU)
- Carbon monoxide detector
- Central vacuum system with hose and attachments with dedicated storage
- Console side windows with (2) opening port lights with shades
- Convertible double berth with filler cushion; comes with fitted sheet, comforter and two regular size pillowcases
- Convertible pull-out settee
- Digital vessel control; iPad with inductive charging case, CZone® App (monitor vessel systems and control DC circuits)
- Easy to clean interior materials
- Elite Interior Color and Material Package
- Hanging locker
- Hardwood cabin sole
- Hull side windows with shades
- Lighting LED diffused courtesy lights (Blue)
- Lighting LED diffused overhead lights (White)
- Lighting LED reading lights (2)
- Rod storage (4)
- Skylight with integrated shade system
- Stereo System (JL Audio integration into Simrad Navigation Package), HELM: JL Audio
- MM105-HR stereo with Dash mounted remote volume/mute knob, AM/FM/HD Radio.
- USB audio, and Sirius XM® ready, iPhone®/Android® compatible via integrated Bluetooth® 5.0. BOW: JL Audio MMR-40 Stereo Remote, JL Audio waterproof speakers (8), 10" Subwoofer (2), and 600W & 800W Amplifier. CABIN: JL Audio MMR-40 Stereo Remote

and JL Audio speakers 6.5" (4)

- Table wood table that lowers to support filler cushion for forward double berth
- Throw pillows (3)

GALLEY

- 120 V receptacle
- 12 V receptacle
- Dedicated dish storage in pull-out drawer below sink and in a cabinet above the sink
- Microwave
- Pull-out waste receptacle
- Rail handrail stainless steel
- Refrigerator/freezer stainless steel 12 V / 120 V (1.7 cubic ft)
- Sink filler solid surface matching countertop with integral cutting board
- Sink with faucet and solid surface countertop

ENCLOSED HEAD COMPARTMENT

- Accent wall
- Electric VacuFlush® toilet, holding tank with vent filter, overboard discharge, dockside pump-out and tank level indicator
- Enclosed shower rain shower head with hot and cold faucet and shower curtain providing protection of vanity area
- Flooring solid surface tile
- Lighting LED overhead light
- Mirror
- Opening port light
- Rail handrail stainless steel
- Shower sump
- Solid surface pull-out countertop forward of vanity
- Toilet paper holder
- Vanity storage
- Vanity with sink, polished chrome faucet and backlit mirror

MECHANICAL

 300 V8 Black Quad Mercury Verado® with Joystick Piloting. Outboard system with joystick electronic steering, skyhook/autopilot keypad and functionality. (Other standalone optional autopilot not permitted with Joystick Piloting) Active Engine Trim (Mercury option that automatically adjusts drive trim based

- on speed)
- Active Engine Trim for 2nd station (Mercury option that automatically adjusts



PETREL GLOBAL SHIPSBusiness Village-Block B 3d Floor, office
309-310, 221 Al Maktoum Rd, Dubai, UAE
www.petrel-global.com., tel.: +971 52 821 6411



13

drive trim based on speed) (must select a flybridge option)

- ACR spotlight (premium)
- Advanced battery management system; in cabin electric switches and charging relays with remote paralleling
- Air conditioner (helm deck) (18,000 BTU) reverse cycle
- Battery trays (7)
- Bilge pump high water bilge pump with alarm (2,000 GPH)
- Bilge pumps automatic (1,100 GPH forward, 2,000 GPH aft)
- Bonding system for underwater through hull fittings
- Dockside cable TV inlet
- Dual 30-amp shore power inlets with battery chargers, isolation transformers and 50' shore power cords
- Dual sounder transducer mount area
- Electric dual trumpet horn
- Electric trim tabs with indicator
- Engine fuel / water separators (4)
- Freshwater anchor washdown with integrated coiled hose system
- Freshwater hot and cold-water system with dockside hookup and tank level indicator integrated into VesselView
- Freshwater pull-out hot and cold transom shower
- Freshwater system with 60-gallon tank
- Freshwater washdown hot and cold retractable hose reel at mid-ship
- Fuel tanks dual 350-gallon aluminum fuel tanks
- Generator low CO gas (7.5 kW) 120 V 60 Hz with fire suppression system, automatic with manual override
- Lighting LED cockpit and machinery space lighting
- Manifold plumbing system with individual valve per circuit
- Raw-water washdown with retractable hose reel at mid-ship
- Stainless steel propellers
- Thru hulls cast bronze thru hulls (below waterline)
- Thru hulls cast stainless steel thru hulls (above waterline)
- Water heater

THEFT DETERRENT W/1ST MATE® AND REMOTE CONNECTIVITY

• WhalerWatch mobile app, 1st Mate Safety & Security System – Quad or Triple Engines (Includes Captain FOB and 3 passenger FOB's)

- Anti-theft feature immobilizes engines
- Telematics tracking system with GeoFence notification



 Remote monitoring and notification of high-water bilge alarm, tank levels, batteries, shore power connections and propulsion system information
























NOTABLE OPTIONS/ACCESSORIES

 \square 12 V receptacles at transom for electric reels/downriggers (2)

□ Anchor windlass chain (300')

🛛 Audio Package (Premium) – includes: additional JL Audio waterproof speakers – exterior 7.7" helm deck (2), 8.8" bow (2), 8" sub-woofer bow (1), additional JL Audio speakers – interior 8" subwoofer, additional JL Audio amplifiers (2)

□ Batteries – GR31 AGM (factory installed)

Boston Whaler dishware set with dedicated storage

Bow thruster (6 kW) with dedicated battery bank and charging system

Bow tow eye - secondary tow eye, in addition to standard towing eye for use of 2 tow bridles (must select Yacht Tender Package)

© Commissioning Kit – includes: air horn, batteries- group 31 AGM (9), boat hook, dock lines (8), fenders (4), fire extinguisher (2), first aid kit, life vests (type 1 (offshore) with storage bags (10), spare fuel filters (4), throw cushion, tool kit, water/ holding tank supplies

 \square Dive tank holders (6)

S Engine flushing system (automatic)(standard with 600 V12 engine)

Sender Hangers – Stainless Steel (qty 6)

I Full height tempered side glass integrated with hardtop frame

Ist Mate® Safety & Security FOB Kit – Includes additional Man Overboard (MOB) FOB's for additional passengers (qty 4)

I Generator (diesel) (12 kW with 35 gallon diesel tank) (replaces low CO gas generator)

Signal Gyro Stabilizer (SeaKeeper) (changes freshwater volume from 60 gallon to 30 gallon) (changes waste volume from 20 gallon to 10 gallon) (changes hot water heater volume from 11 gallon to 6.5 gallon) (must select diesel generator) Ice maker in leaning post (deletes port storage unit in standard leaning post) (deletes port fridge in summer kitchen option)

□ Lighting – underwater LED (Blue) (transom mounted-3) (hull-bottom mounted-3)

© Outriggers – competition outriggers (must select Flybridge Package)

© Outriggers – premium outriggers (Gemlux) (stainless steel) (hardtop mounted) □ Rails – Black rub-rail with stainless steel insert

□ Rails – stainless steel split bow rail

Refrigerator delete (leaning post) (2.3 cubic ft) replaced by drawer storage In Refrigeration frostbox chiller system port and starboard fish boxes (120 V 60 Hz) © Refrigeration frostbox chiller system Starboard fish box only (120 V 60 Hz)

Sunshade at bow, manual setup – attaches to hardtop and (4) poles on forward bow area (Black/Tan depending on canvas color selection) □ Table – fiberglass bow table (maintenance free synthetic teak) (electrically raised and lowered) with filler cushion and canvas cover □ Table – solid teak bow table (electrically raised and lowered) with filler cushion and canvas cover

□ Table – solid teak aft cockpit tables (2) with dedicated storage on underside of mechanical hatch

Nater delivery at manufacturing plant or water delivery with upper stations includes: all items from commissioning kit, plus 600-gallons of fuel and Navionics platinum chart card

In Yacht Tender Package (must be selected if vessel will be towed as a tender) - includes: ball valves on box thru hulls, clam shells over critical hull side thru hulls, engine covers (4), high water activated strobe light and horn

SEATING

 $\ensuremath{\mathbb{N}}$ Fold-down trolling seats (2) (replaces (2) port and starboard net storage compartments on helm deck) Starboard side fiberglass cockpit fold-out bench seat (replaces under gunnel rod holders and (1) gunnel rod holder) Summer Kitchen Leaning Post (replaces bait prep center) – includes: 120 V outlet, cutting board, drawer storage replaces livewell in center, drink holders (2), electric grill with hinged solid surface lid over grill providing counter surface when not in use, freshwater sink with hot and cold water, leaning post cushion on forward side of prep station that also converts to a 3 person bench seat providing a second row of seating, LED task lighting, pump switch panel with 12 V outlet, grab rail (stainless steel), refrigerators with stainless steel drawer (port and starboard) 12 V / 120 V (2.3 cubic ft), solid surface countertop, storage lid with tool holders, storage nets and leader holders

EXTERIOR UPHOLSTERY COLOR

Shore (Tan) (Standard) – All exterior upholstery (based on option selection), console dash and 2nd row bench backrest Tan gel coat Sea (Gray) – All exterior upholstery (based on option selection), console dash and 2nd row bench seat backrest gray gel coat



PETREL GLOBAL SHIPSBusiness Village-Block B 3d Floor, office
309-310, 221 Al Maktoum Rd, Dubai, UAE
www.petrel-global.com., tel.: +971 52 821 6411



18

NOTABLE OPTIONS/ACCESSORIES

TOPS/TOWERS

I Hardtop with electric sunroof and skylight (deletes hatches and storage bag) Nardtop roof rack (included radar riser for clearance) (White or Black depending on frame color selection)

S Flybridge with guad joystick piloting - (base engines or other guad Packages), electronic steering, joystick control and DTS Electronic Remote Control (ERC), Canvas - control box and seat covers, (black/tan depending on canvas color selection), bimini top material – white or black Stamoid® depending on frame color selection, control box includes the following: DTS throttle and shift, compass, and drink holders (2), lighting - LED overhead and courtesy lighting, powder coated aluminum upper station frame with canopy (White or Black depending on frame color selection), rod holders intergraded into frame (5), seating - 3 passenger bench seat with individual flip-up bolsters and integrated cup holders (4), seating - upper station lounge forward of helm, steering wheel - cast stainless steel with knob and tilt helm, Simrad NSS evo3S 12" display (GPS/Chart plotter/Fishfinder), Simrad HS40 VHF wireless handset and SP100 speaker

□ Flybridge with triple joystick piloting - (must select Triple Engine package), electronic steering, joystick control and DTS Electronic Remote Control (ERC), canvas - control box and seat covers, (black/tan depending on canvas color selection), bimini Top Material – white or black Stamoid® depending on frame color selection, control box includes the following: DTS throttle and shift, compass, and drink holders (2), lighting - LED overhead and courtesy lighting, powder coated aluminum upper station frame with canopy (White or Black depending on frame color selection), rod holders intergraded into frame (5), seating - 3 passenger bench seat with individual flip-up bolsters and integrated cup holders (4), seating - Upper station lounge forward of helm, steering wheel - cast stainless steel with knob and tilt helm, Simrad NSS evo3S 12" display (GPS/Chart plotter/Fishfinder), Simrad HS40 VHF wireless handset and SP100 speake In Hardtop gelcoat (hardtop underside color matches hull color) (must select

hardtop) (options include abaco Blue, Horizon Blue, Steel Blue, or Platinum)

COLORED HARDTOP FRAME

White – (Standard) hardtop frame, hardtop ladder bars (upper station frame, hardtop storage rack and canvas enclosure options if applicable) Black – hardtop frame, hardtop ladder bars (upper station frame, hardtop storage rack and canvas enclosure options if applicable)

ENGINES

300 V8 DTS White Quad Mercury with Joystick Piloting. Outboard docking system with joystick electronic steering, and electronic remote control (ERC) (Simrad or other standalone optional autopilot not permitted with Joystick Piloting) 400 V10 DTS Black Quad Mercury Verado Joystick Piloting. Outboard docking system with joystick electronic steering, and electronic remote control (ERC) (Simrad or other standalone optional autopilot not permitted with Joystick Piloting) 12 400 V10 DTS White Quad Mercury Verado Joystick Piloting. Outboard docking system with joystick, electronic steering, and electronic remote control (ERC) (Simrad or other standalone optional autopilot not permitted with Joystick Piloting) 1 600 V12 DTS Black Triple Mercury Four Strokes with Joystick Piloting. Outboard docking system with joystick electronic steering, and electronic remote control (ERC) (Simrad or other standalone optional autopilot not permitted with Joystick Piloting)

1 600 V12 DTS White Triple Mercury Four Strokes with Joystick Piloting. Outboard docking system with joystick electronic steering, and electronic remote control (ERC) (Simrad or other standalone optional autopilot not permitted with Joystick Piloting)

ELECTRONICS

16" Simrad® NSO evo3S Electronics / Triple Navigation Package - Dash surface (custom black acrylic integrated with switch panels and flush mounting of displays), Simrad NSO evo3S 16" screen (GPS, Chart Plotter, Fishfinder) (3) CHIRP Sonar with 3D - 1000 W thru hull transducer (SS175 med) and Sonar-Hub™, StructureScan 3D transducer included, replaces Active Imaging 3-in-1 transducer

🛛 Radar OpenArray® Bird+ - Simrad HALO 3004 130W Pulse Compression Radar with 48" OpenArray Antenna

Satellite Weather And Radio - (Requires monthly subscription) - Satellite radio Siriusâ satellite receiver with antenna, Simrad WM-4 Sirius® Marine Weather Receiver

Automatic Identification System (AIS) TRANSCEIVER - Simrad RS40-B VHF Radio with AIS transmitter and receiver, and HS40 wireless handset, Simrad NSPL-500 Antenna Splitter

Scockpit Rear View Simrad Camera - Video Camera, Simrad IP CAM-1 (Mounted rearward facing on underside of hardtop)



PETREL GLOBAL SHIPS Business Village-Block B 3d Floor, office 309-310, 221 Al Maktoum Rd, Dubai, UAE **& BOATS TRADING LLC** 309-310, 221 AI Maktoum Ru, Dubai, OAE www.petrel-global.com., tel.: +971 52 821 6411

420 OUTRAGE

19

NOTABLE OPTIONS/ACCESSORIES

CANVAS

Canvas Cover Package - includes: Black/Tan (depending on canvas color selection) Sunbrella®, cockpit fold-out stern seat backrest cover, console cover, forward lounge cover, forward seat cushion cover, helm seat cover, prep station / leaning post cover, guad engine cover

□ Hardtop aft enclosure curtains (Rigid Makrolon® with White or Black Stamoid® material depending on frame color selection)

Storage Bag – Protective mesh bag for enclosure storage (Full helm deck enclosure, forward wing curtains with side panels and aft/full beam panels enclosing second row seat)

INTERIOR COLOR PACKAGES

- **Legacy Interior Color Package** Natural Tones Interior Color Package **I** Teak Interior Color Package **Dusk Interior Color Package**

TEAK DETAIL PACKAGE

I High gloss teak helm seat backs and armrests, second row bench seat back, tow rail shelves in cockpit, helm (does not include electronics mounting area), footrest covers with slip resistant texture at helm and second row seating and teak covers at bow cupholders

COLOR PAINTED HULLS

□ Abaco Blue □ Fighting Lady Yellow **N** Horizon Blue N Ice Blue **Oyster Gray N** Platinum **N** Sand Metallic Steel Blue **N** Tectonic Silver N Wasabi

GRAPHICS (BW LOGO, MODEL DESIGNATOR) □ Chrome graphics

COLORED HARDTOP FRAME ☑ White (Standard) N Black

PAINTED ENGINE ACCENTS (CENTER STRIPE) (MUST SELECT COLORED HULL OPTION)

able on V12 Engine options)



In Painted center stripe of engine cowl to match selected hull color. (Not avail-









420 OUTRAGE

21











































